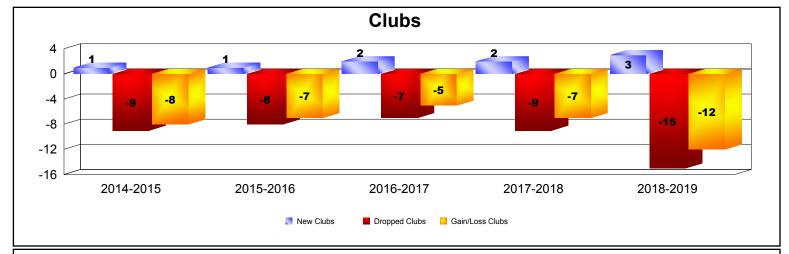
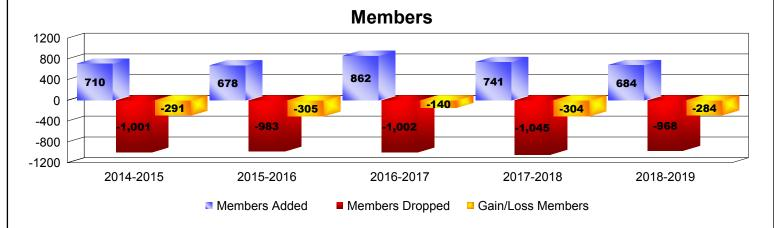
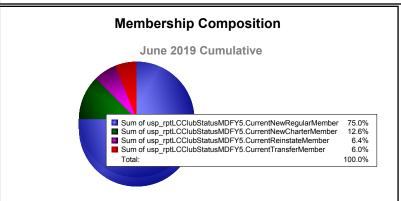
Multiple District 9

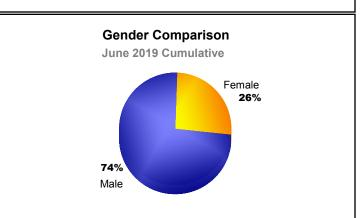
As of June 2019 Cumulative

Year	New Clubs	Dropped Clubs	Gain/ Loss Clubs	New Members	Charter Members	Reinstate Members	Transfer Members	Total Member Added	Total Members Dropped	Gain/ Loss Members
2014-2015	1	-9	-8	628	33	20	29	710	-1001	-291
2015-2016	1	-8	-7	584	34	28	32	678	-983	-305
2016-2017	2	-7	-5	721	71	31	39	862	-1002	-140
2017-2018	2	-9	-7	597	60	60	24	741	-1045	-304
2018-2019	3	-15	-12	513	86	44	41	684	-968	-284
Average	2	-10	-8	609	57	37	33	735	-1000	-265









MBR0065 Page 1 of 1 10/3/2019 3:02:54PM